

Royal College of Obstetricians and Gynaecologists

Bringing to life the best in women's health care

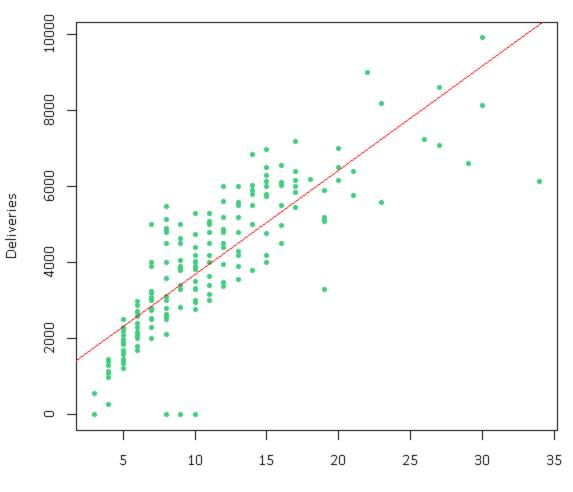
RCOG Census 2012/13

Graphical Information

© Royal College of Obstetricians and Gynaecologists

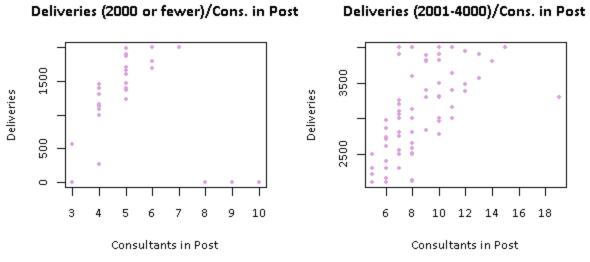


Deliveries, in relation to Consultants in Post



Consultants in Post





Deliveries (4001-6000)/Cons. in Post 6000 Deliveries 5000

15

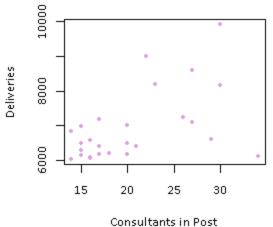
Consultants in Post

20

4000

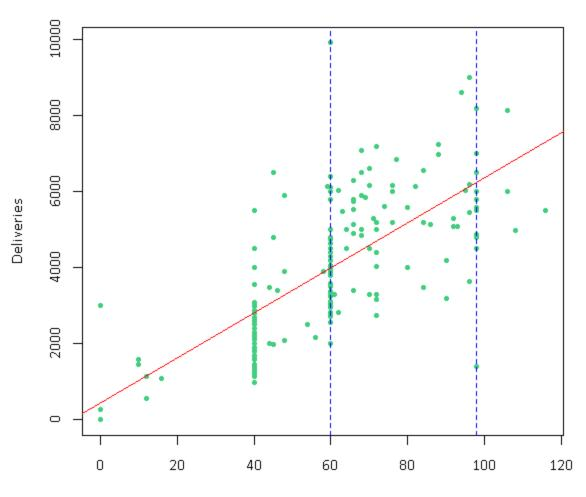
10

Deliveries (6001 or more)/Cons. in Post





Deliveries, in relation to Consultant Hours on LW



Consultant Hours on LW



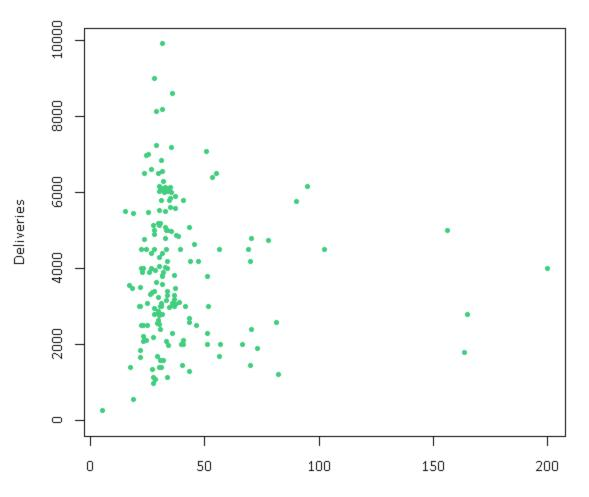
Deliveries • • \circ

Deliveries, in relation to Midwives in Post

Midwives in Post



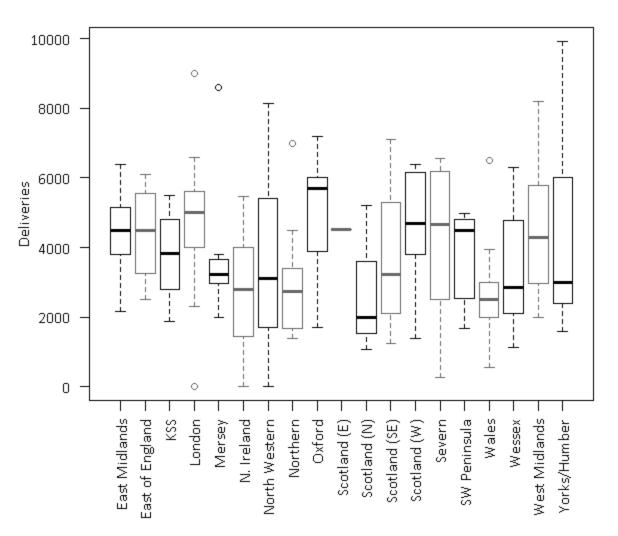
Deliveries, in relation to Deliveries per Midwife

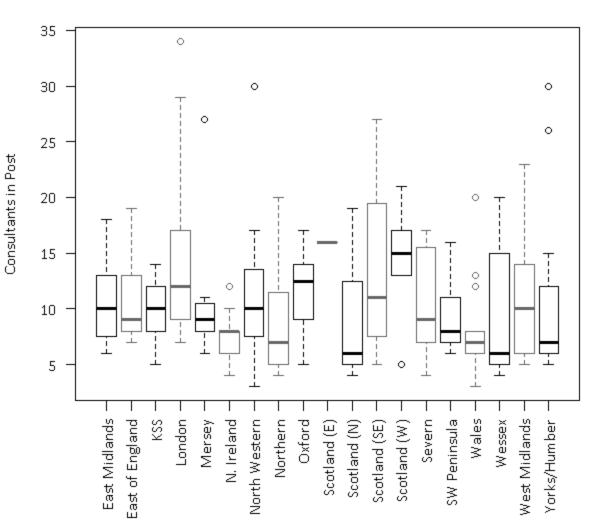


Deliveries per Midwife



Deliveries (range by deanery)





Consultants in Post (range by deanery)





Midwives in Post (range by deanery)

