



Information for you

Published in July 2017 (next review date: 2020)

Female genital mutilation

About this information

This information is for you if you or anyone you know has undergone female genital mutilation (FGM) or is at risk of having FGM. It may also be helpful if you are a partner, relative or friend of someone who has been affected by FGM.

Key points

- FGM can have a lasting physical, mental and psychosexual effect on the girl or woman.
- FGM is recognised as a human rights violation and is illegal in the UK.
- There is support available for you if you or anyone you know may be affected by FGM.
- Depending on the degree of cutting (type of FGM), you may be offered a minor operation called deinfibulation to allow intercourse or vaginal birth.



What is FGM?

FGM includes all procedures involving the partial or total removal of the external female genitalia or any other injury to female genital organs for non-medical reasons. It is also sometimes called female circumcision or cutting.

It is illegal to perform FGM in the UK. It is also illegal to arrange (or assist in arranging) for anyone in the UK to be taken abroad for the purpose of FGM. It is recognised as a human rights violation, has no health benefits, and harms girls and women in many ways.

Which countries practice FGM?

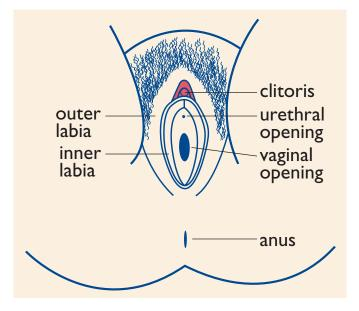
FGM takes place in areas of Africa, Asia and the Middle East, with the highest numbers seen in north-east Africa. Women and girls with FGM now live in countries all over the world, including the UK, particularly among members of some migrant communities.

FGM is usually carried out on young girls from birth onwards but the age and the type of FGM varies between and within different countries. FGM may be performed by untrained individuals who may not use proper antiseptics or anaesthetics.

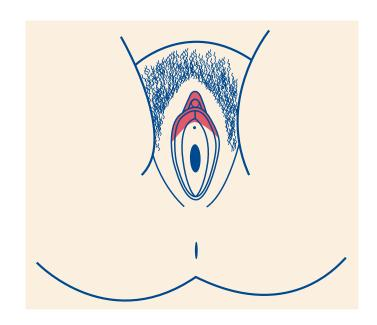
What are the different types of FGM?

There are four different types of FGM:

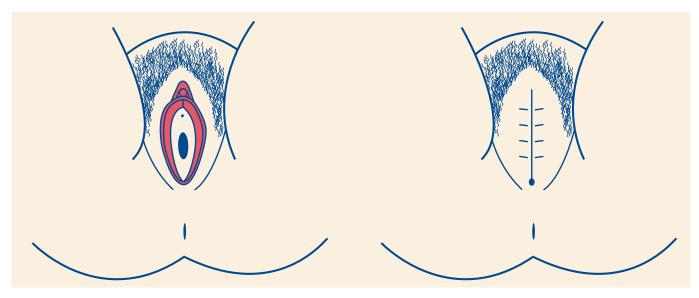
Type 1 Removal of all or part of the clitoris (the small, sensitive and erectile part of the female genitals), sometimes also removing the skin fold (hood) around the clitoris



Type 2 Removal of the clitoris
with part or all of the
inner labia (lips), with or
without cutting of the
outer labia



Type 3 Making a covering seal to narrow the vaginal opening by cutting and sewing together the inner and outer labia with or without removal of the clitoris



Type 4 All other harmful procedures to the female genital area for nonmedical reasons, including stretching, pricking, piercing, cutting, scraping and burning

All images courtesy of Royal College of Nursing. Female Genital Mutilation: An RCN Resource for Nursing and Midwifery Practice. Third edition. London: RCN; 2016 [www.rcn.org.uk/professional-development/publications/pub-005447].

What are the complications of FGM?

FGM can have a lasting physical, mental and psychosexual effect on you.

You may have a variety of complications which will depend on your individual circumstances.

Soon after the procedure, you may have bleeding, infection, difficulty passing urine or genital swelling. Deaths have also been reported following FGM.

Later on you may develop physical and/or psychological problems.

Physical problems may include:

- painful periods
- pain while passing urine
- urinary tract infections
- inability or difficulty in having a vaginal examination and cervical smear
- pain during sex or unable to have sex
- genital scarring
- vaginal narrowing
- reduced sexual pleasure
- problems with childbirth
- increased risk of caesarean section
- increased risk of bleeding after delivery
- higher risk of stillbirth.

Long-term psychological problems may include:

- low self-esteem
- depression
- anxiety
- flashbacks
- post-traumatic stress disorder
- other mental health issues.

What should I do if I have had FGM?

Tell your healthcare professional so that you can be offered the care you may need and be referred to the right place for help and support.

FGM is a form of child abuse. If you are under the age of 18 years your healthcare professional is obliged under the law to report FGM to the local safeguarding team and the police, who will deal with the matter sensitively. Please ask questions and let your healthcare professional know if you require support or translation.

Please see the section on further information at the end of this leaflet for details of support organisations.

If you are worried that you may be pressured by your family or community to have FGM, or if you are concerned about any girl who may be at risk of FGM, tell a healthcare professional or contact the **National Society for the Prevention of Cruelty to Children (NSPCC)** helpline on 0800 028 3550 (free to call and available 24 hours a day). The NSPCC can be contacted anonymously. You can also email the NSPCC at: fgmhelp@nspcc.org.uk.

You can also contact **ChildLine** (www.childline.org.uk) on 0800 1111 (free to call).

What is deinfibulation?

Deinfibulation is a minor operation to divide the scar tissue which is narrowing the vaginal opening in type 3 FGM. This is recommended if the vaginal opening is not open enough for you to:

- pass urine normally
- have sex comfortably
- have an internal examination
- have a cervical smear test
- have vaginal surgery
- have a safe vaginal delivery.

Deinfibulation can usually be performed under a local anaesthetic although you may choose to have a spinal or general anaesthetic. If you need to have a deinfibulation procedure you will be given more information about the procedure and have the opportunity to ask any questions.

What happens if I have had FGM and am pregnant?

Antenatal care

You will be referred to the antenatal clinic to be seen by a healthcare professional (obstetrician or midwife) who specialises in caring for women with FGM. You may have an examination to assess the type of FGM you have had and the impact (if any) this may have on your pregnancy and labour.

Depending on the type of your FGM, you may be advised to have deinfibulation (see above). It can be done during pregnancy, in the early stages of labour or at the time of delivery.

It is illegal in the UK to close back (reinfibulate) the area after childbirth. If you have questions about this, you should discuss it with your healthcare professional and you will be offered referral for support and counselling.

Labour

You will be encouraged and supported to have a normal labour. You may be advised to have a deinfibulation as discussed above. If you have a caesarean section for any reason then the option of deinfibulation just after the caesarean section will be discussed with you.

Postnatal

Your healthcare professional will offer you advice on perineal care and hygiene. If your planned deinfibulation was not performed either at or immediately after childbirth, you will be given a gynaecology outpatient or FGM clinic appointment so that you can consider having deinfibulation before planning any future pregnancies. It is important for you to consider

how you can protect your daughter(s) and other female children from FGM. Your healthcare team will discuss this with you.

Where can I find information, care and support?

Whether you are pregnant or not, you can get information and support from any healthcare professional. You can also find details of specialist FGM clinics and services at: www.nhs.uk/fgm.

You may be offered referral for psychological support. If this is something you feel that you would like, ask your healthcare professional who can arrange an appropriate referral.

Further information

GOV.UK – Female Genital Mutilation: The Facts: www.gov.uk/ government/publications/female-genital-mutilation-leaflet, which is part of a larger collection of information at: www.gov.uk/ government/collections/female-genital-mutilation

GOV.UK – Multi-agency Statutory Guidance on Female Genital Mutilation: www.gov.uk/government/uploads/system/uploads/attachment_data/file/512906/Multi_Agency_Statutory_Guidance_on_FGM__-FINAL.pdf

GOV.UK – Statement Opposing Female Genital Mutilation ('health passport'): www.gov.uk/government/publications/statement-opposing-female-genital-mutilation

GOV.UK – Female Genital Mutilation (FGM): Mandatory Reporting Duty: www.gov.uk/government/publications/fgm-mandatory-reporting-in-healthcare

Royal College of Nursing – Female Genital Mutilation: An RCN Resource for Nursing and Midwifery Practice: www.rcn.org.uk/professional-development/publications/pub-005447

Daughters of Eve – What is Female Genital Mutilation (FGM)? www.dofeve. org/about-fgm.html

Brook – Female Genital Mutilation (FGM): www.brook.org.uk/your-life/female-genital-mutilation-fgm

Forward – FGM: http://forwarduk.org.uk/key-issues/fgm/

National Society for the Prevention of Cruelty to Children (NSPCC): The NSPCC (www.nspcc.org.uk) has a dedicated FGM helpline that provides information and advice for families and frontline professionals at 0800 028 3550 (free to call).

Making a choice

Shared Decision Making

If you are asked to make a choice, you may have lots of questions that you want to ask. You may also want to talk over your options with your family or friends. It can help to write a list of the questions you want answered and take it to your appointment.



Ask 3 Questions

To begin with, try to make sure you get the answers to three key questions if you are asked to make a choice about your healthcare.

- 1. What are my options?
- 2. What are the pros and cons of each option for me?
- 3. How do I get support to help me make a decision that is right for me?

Ask 3 Questions is based on Shepherd HL, et al. Three questions that patients can ask to improve the quality of information physicians give about treatment options: A cross-over trial. Patient Education and Counselling, 2011;84: 379-85







https://www.aquanw.nhs.uk/SDM

Sources and acknowledgements

This information has been developed by the RCOG Patient Information Committee. It is based on the RCOG Green-top Clinical Guideline No. 53 Female Genital Mutilation and its Management. The guideline contains a full list of the sources of evidence we have used. You can find the guideline online at: www.rcog.org.uk/en/guidelines-research-services/guidelines/gtg53.

This leaflet was reviewed before publication by a number of organisations dedicated to working with women affected by FGM and by women themselves across the UK who, either directly or indirectly, have experience of FGM. The information was also reviewed by the RCOG Women's Network and by the RCOG Women's Voices Involvement Panel.

A glossary of all medical terms is available on the RCOG website at: www.rcog.org.uk/en/patients/medical-terms.